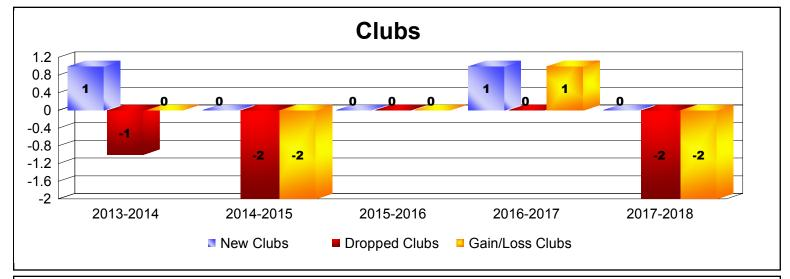
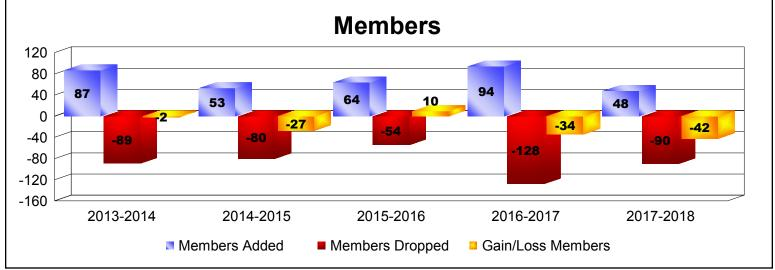
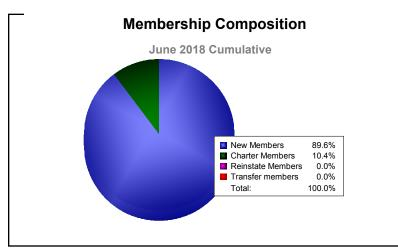
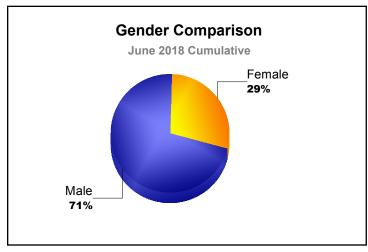
District 120 As of June 2018 Cumulative

Year	New Clubs	Dropped Clubs	Gain/ Loss Clubs	New Members	Charter Members	Reinstate Members	Transfer Members	Total Member Added	Total Members Dropped	Gain/ Loss Members
2013-2014	1	-1	0	62	24	1	0	87	-89	-2
2014-2015	0	-2	-2	51	1	0	1	53	-80	-27
2015-2016	0	0	0	64	0	0	0	64	-54	10
2016-2017	1	0	1	63	28	2	1	94	-128	-34
2017-2018	0	-2	-2	43	5	0	0	48	-90	-42
Average	0	-1	-1	57	12	1	0	69	-88	-19









MBR0065 Page 1 of 1 8/27/2018 9:22:46AM